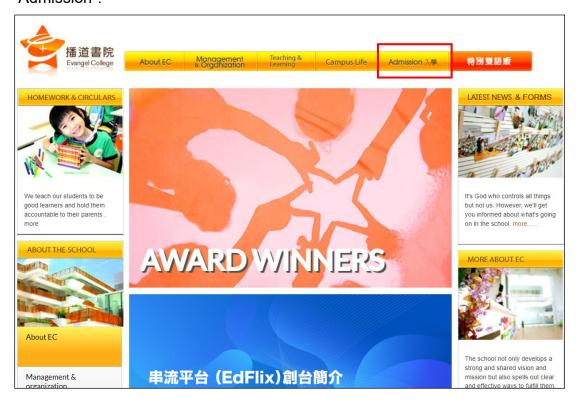
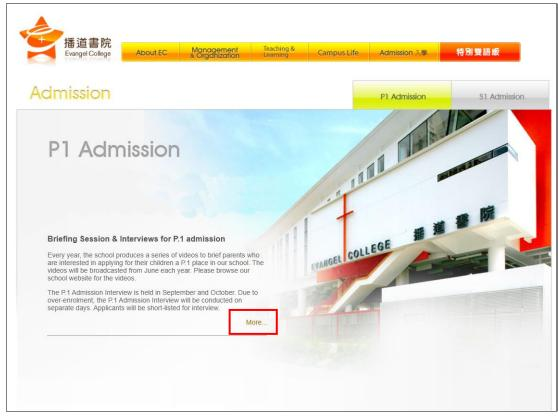
Sample of Application for Admission to Secondary School

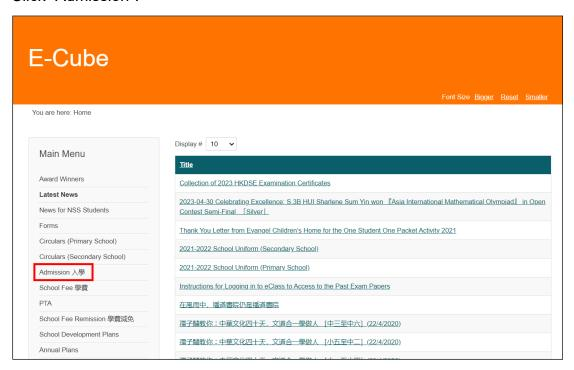
1. Please access the school website www.evangel.edu.hk and click "Admission".



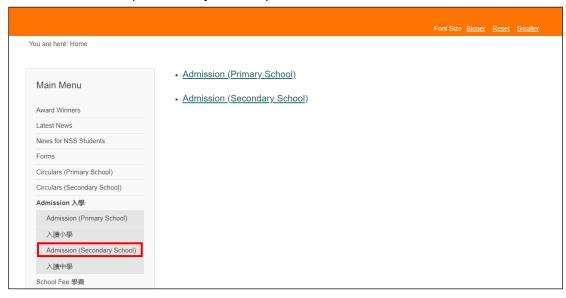
2. Click "More".



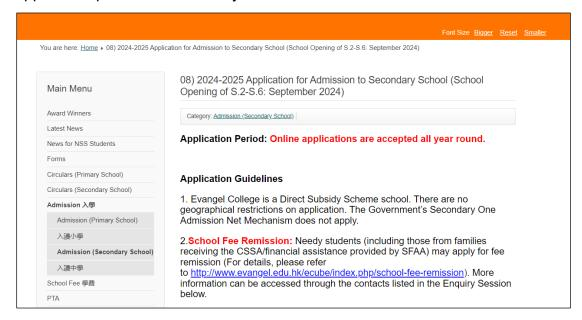
3. Click "Admission".



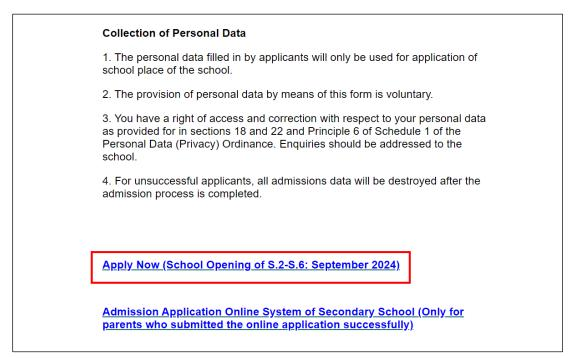
4. Click "Admission (Secondary School)".



5. Choose "Application for Admission to Secondary School". Please read the application procedures carefully.



 Please click "<u>Apply Now</u>" at the end of the page to enter the "Admission Application Online System of Secondary School".



 Please complete and submit the online application <u>within 30 minutes</u>. If the application is not submitted successfully <u>in 30 minutes</u>, the system will be logout automatically.

Personal Information of Applicant	
Passport Pho	o: Upload File 🕺
	(5cm x 3.8cm)
Name in Engli	h: Surmame # Other Names #
	(the same as the identity document) (Example: CHAN Tai Man)
Name in Chine	e: 姓 * a *
	(If applicant does not have Chinese name, please fill in "-".)
s	x: O Male O Female *
Date of Birth (DD-MM-YYY	9: DD ▼ - MM ▼ - YYYY ▼ #
Identity Document N	3.2 *
	(Example: A123456(7))
Identity Docume	tt: Type: ** Remarks:
Tel. No. (Hom):
	(If there is no tel. no. provided, please fill in "-"

8. Parents please record the <u>username</u> and <u>password</u> you set up in the online application system for retrieving the updated application information through the system later and then click "Submit".



- 9. After submitting the online application, parents please wait for about 30 seconds for the system to upload the personal information.
 - If the online application is submitted successfully, the system will show a confirmation "Notice of Online Application Submission Successfully" on the screen.

Please follow the instructions and submit the required documents listed in the "Notice of Online Application Submission Successfully" in person or by mail to the school.



10. Click "Application Form" and "Attachment" to save and print a copy of the submitted application and the "Notice of Online Application Submission Successfully" respectively for your record.

Admission Form: Online Application Form for Admission to
Attachment: Evangel College: Notice of Online Application Submission Successfully

11. If online applications for twins are submitted successfully, please see the sheets at the top of the page.

If parents want to open the admission form of **twins** (**the second applicant**), parents please logout the online system first. Enter the username (**add "2" after the username**) and password in the login page. Choose the sheet of the second applicant and then the application form of that applicant can be opened.



12. Parents can click "Admission Application Online System of Secondary School (Only for parents who submitted the online application successfully)" as mentioned in point 5 above to login the System again and retrieve the notice issued by the school.

Apply Now (School Opening of S.2-S.6: September 2024)

Admission Application Online System of Secondary School (Only for parents who submitted the online application successfully)

13. Enter the required information and click "Login".



14. If parents forgot the username or/and password, please click "Forgot Username or/and password".



15. Enter the required information and click "Login".

